

ACCESSORIES CATALOGUE - 2022



RAISING THE BAR TO REDUCE YOUR PRESSURE AND COST

The Innovative B2B Wholesale Supply Design & Performance Specialists



CLIENT FOCUSED PROGRAMS | OUR POINTS OF DIFFERENCE

ADVANTAGE REWARDS™

EARN POINTS redeemable against in store credits, rebate scheme or comprehensive range of gift cards

RISK FREE TRADING™

24 MONTH Industry leading no risk component guarantee on all specified items

HYDPOWER CHALLENGE[™]

FREE OF CHARGE challenge for us to review & find hydraulic cost savings and performance improvements



HYDPOWER hydraulics is one of Australia's leading low cost, full-service providers

With over 40 years of practical hands on experience, we have established ourselves as a credible trusted and strategic partner to many companies requiring hydraulic systems, components and engineering services

OUR PROGRESSIVE APPROACH ENSURES YOU GET THE VERY BEST:

- Competitive prices on all components
- 24 Month Risk Free Warranty
- Rewards program saving you money on purchases
- High quality and durable components
- Free technical support, unbiased advice and guidance

HYDPOWER'S PROVEN TRACK RECORD ALLOWS US TO BE CONFIDENT IN OUR DEALINGS WITH YOU

We are willing and able to lend a helping hand whenever you need us for :

- End to End System Design
- Component selection and supply
- Installation
- Commissioning
- Testing and troubleshooting
- Performance improvement
- System enhancement

OUR DIVERSE HYDRAULIC EXPERIENCE INCLUDES:

- Industrial
- Agricultural
- Construction
- Transport
- Bulk-Handling
- Recycling
- Manufacturing
- Marine

To find out how you partner with us completely risk free, visit us at **hydpower.com.au**

We look forward to adding value to your business soon

HOSES | HOSE END FITTINGS AND ADAPTORS



Unlike most hydraulic component suppliers, **HYD**POWER offers a comprehensive range of high quality hoses, hose end fittings, adaptors and accessories at very competitive prices

Hoses, hose end fittings and adaptors have been strategically implemented into our business to compliment our component and design services, to provide total ownership and guarantee the best possible performance and outcomes of your hydraulic system.

In our view, it is much better to fully specify the components together simultaneously with the hose and fittings to achieve optimum system performance and reliability. Regrettably, this is a short coming within the broader hydraulics industry and a challenge for manufacturers and consumers to navigate. **HYD**POWER takes the guess work out of this sensitive area and will assist you in selecting and specifying all of your hoses, hose end fittings and adaptors. This process will ensure that you achieve the best performance from your Hydraulics Systems.

Whether you are after a single wire, two wire, multi spiral, suction or return hose, look no further than **HYD**POWER. Our super high quality hoses are manufactured to exceed all global hydraulic standards – thus ensuring it will provide you with reliability and long service life.

WE OFFER A FREE *

No obligation review and written report of your current hoses, hose end fittings and adaptors usage and/or requirements that has been specially designed to achieve the following:

- Specification of correct hose,
 end fittings and adaptor types and sizes
 - Maximise efficiency / reduce losses and overheating
- Improve performance / oil flow paths
- Ensure correct oil operating conditions and line speeds
- Minimise connections and potential oil leaks

Conditions apply, see website

CUSTOM BRANDING / LABELING

If you are a volume hose user, please talk to us about custom branding for your brand or product to be applied to your hydraulic hose. *Note: Minimum ordering quantities apply*



- P: 1300 730 198 | (03) 5975 0885
- E: sales@hydpower.com.au
- w: hydraulicfittings.com.au

ALL IN ONE KITTING PROGRAM

If production of machines is your business, then our **HYD**POWER 'ALL IN 1' Kitting Program is just the thing for you

We work with you to establish your particular needs – then review and document your systems to provide you with the best performance and cost saving changes.

Once identified, we can provide you with a simple re-order process with one part number covering every item that makes up each of your complete set of hoses and adaptors. This time saving initiative is just one of the many ways we are able to help your business operate more efficiently.

BUILD YOUR PROGRAM

Alternatively, if you prefer to make up your own hose assemblies, our hoses can be simply sold by the metre or a full reel. The hose end fittings and adaptors can be reordered on a monthly or weekly Kanban System to ensure you have the stock you require – the choice is entirely yours.

STORAGE SYSTEM

We offer a flexible storage system to help you keep all of your hose ends & adaptors neatly organised in labelled bins. This great mobile unit can be wheeled to just about any position in your workshop close to where your product assembly area is. Once your stock get low, simply re-order using our **new online business to business portal**. Contact us today for further information.

CRIMPING MACHINES AND DIAMOND CUT OFF SAWS

We can also supply an extensive range of HYDCRIMP- Crimping Machines and Diamond Cut Off Saws to suit your business and budget.

Components, Hose and Fittings all under one roof and just a call away. Contact **HYD**POWER today for all of your hydraulic needs.









HYDPOWER HOSE & FITTINGS P: 1300 730 198 | (03) 5975 0885 E: sales@hydpower.com.au

w: hydraulicfittings.com.au

Hydraulic Hose

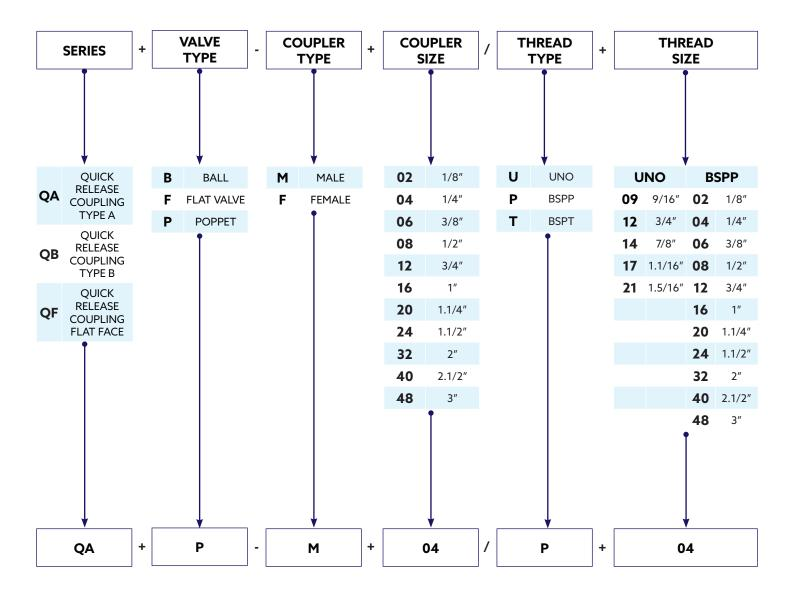
	RIES	+	C	PTIONS	-	HOS	E SI
H1SN	1 WIRE		Т	TEXTURE		04	
H2NS	2 WIRE		S	SMOOTH		06	
H4SNS	4 WIRE		SC	SMOOTH		08	
HR4S	RET/SUC			COMPACT		10	
HR6D	DRAIN		SG	PREMIUM •		12	
I1SNSG	1 WIRE	_				16	
12SNSG	2 WIRE					20	
4SNSG	4 WIRE					24	
	1					32	
						40	
						48	
						64	

EXAMPLE H2SNT-04 HOSE TWO WIRE Texture coat, 1/4 Hose



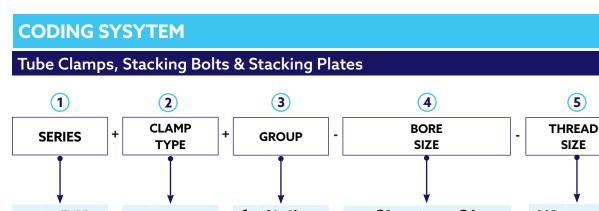


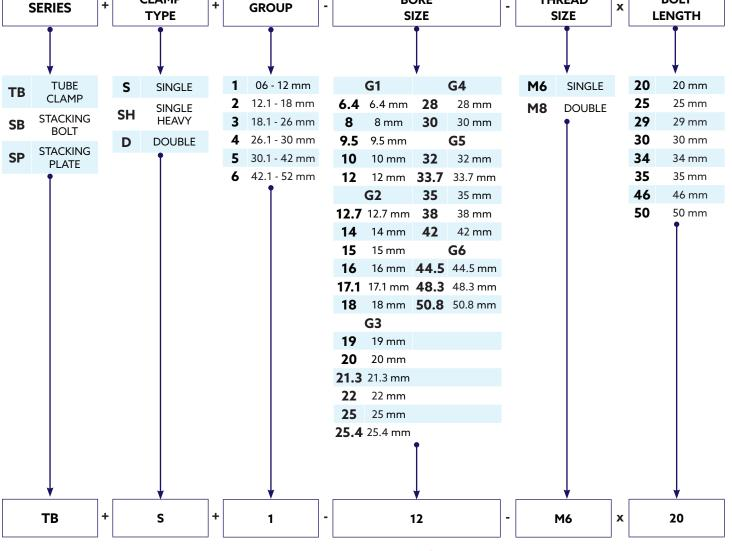
Quick Release Couplings



Example QAP-M04/P04 Quick Release Coupler Type A Poppet Valve 1/4" BSPP Male Tip







For TUBE CLAMPS use 1-4 above

Example (Tube Clamp) **TBS1-12 Tube Clamp Single, Group 1** 12 mm Bore Size

For STACKING BOLTS use 1-3, 5-6 above

Example (Stacking Bolt) SBS1-M6x20 Stacking Bolt Single Group 1, Metric 6 - 20 mm long

For STACKING PLATES use 1-3 above

Example (Stacking Plate) SPS1 **Stacking Plate Single Group 1**



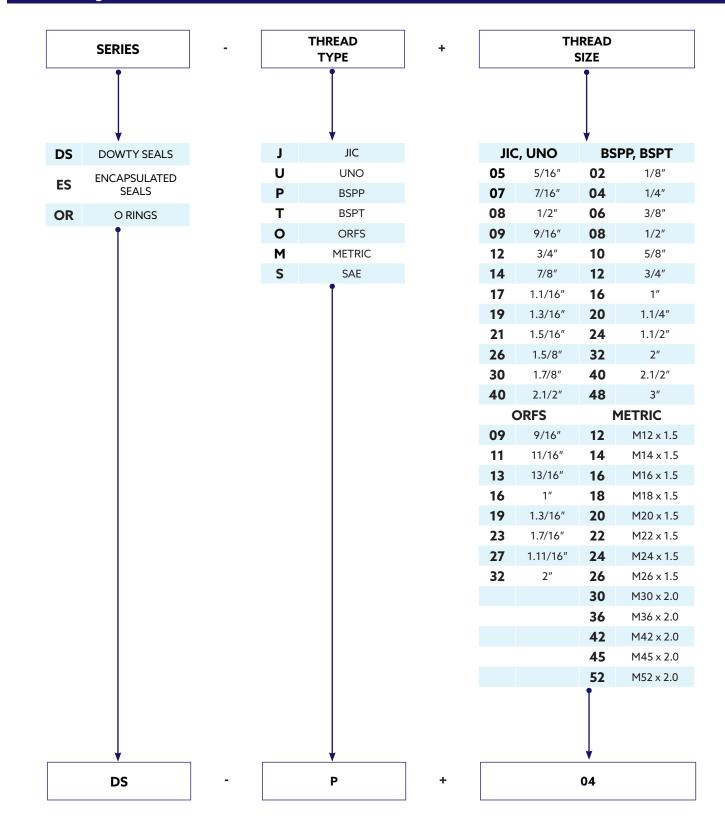
(5)

(6)

BOLT

CODING SYSYTEM

Seals & Rings



Example DS-P04 BSPP 1/4" Dowty Seal



w: hydraulicfittings.com.au

PICTURE INDEX - ACCESSORIES

QRC'S, Clamps, Seals & Rings



	<u> </u>			CESSORIES
QUICK RELEASE COUPLER-TYPE A	QUICK RELEASE COUPLER-FLAT FACE	TUBE CLAMP SINGLE	TUBE CLAMP SINGLE HEAVY	TUBE CLAMP DOUBLE
Page 70	Page 71	Page 72	Page 72	Page 73
STACKING BOLT SINGLE	STACKING BOLT DOUBLE	STACKING PLATE SINGLE	STACKING PLATE DOUBLE	DOWTY SEAL METRIC
Page 73	Page 73	Page 74	Page 74	Page 74
	i uge / e			
DOWTY SEAL BSPP	ENCAPSULATED SEAL BSPP	O' RING BSPP	O' RING ORFS	O' RING UNO
	0	0	0	0
Page 75	Page 75	Page 75	Page 76	Page 76
O' RING SAE				



For other sizes and thread types please contact us



P: 1300 730 198 | (03) 5975 0885

E: sales@hydpower.com.au

QUICK RELEASE COUPLING - TYPE A

Poppet Valve - Male Tip & Coupler

Series: ISO 7241-1 Type A

Valve type: Poppet

Material: Steel

Interchanges with: Faster ANV, Parker 6600, DNP PAV, Aeroquip FD56, Safeway S56, Ryco R82

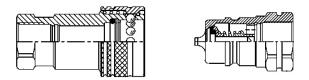
Applications: Conforming to ISO 7421-1 Type A used in the Marine and other applications requiring high corrosion resistane.

Features: Single acting pull to release sleeve, Poppet type valve for improved sealing.

Technical: Seals - Nitrile (Buna N), PTFE backup ring.

Temperature Range: 25°C to +125°C.

Options: NPT and UNO Threads to Order, Plastic Caps and Plugs, Push-Pull Coupler in 1/2"



Part Number (Male Tip)	Thread Size	BSPP (F)	WP Bar	List Price (\$)
QAV-04M	1/4″	1/4″	350	17.02
QAV-06M	3/8″	3/8″	300	16.92
QAV-08M	1/2″	1/2″	250	19.42
QAV-12M	3/4"	3/4″	250	39.24
QAV-16M	1″	1″	230	80.99
QAV-20M	1.1/4″	1.1/4″	230	183.15
QAV-24M	1.1/2″	1.1/2″	180	136.68
QAV-32M	2″	2″	130	307.45

Part Number (Coupler)	Thread Size	BSPP (F)	WP Bar	List Price (\$)
QAV-04F	1/4″	1/4″	350	38.59
QAV-06F	3/8″	3/8″	300	38.39
QAV-08F	1/2″	1/2″	250	41.31
QAV-12F	3/4″	3/4″	250	89.87
QAV-16F	1″	1″	230	140.14
QAV-20F	1.1/4″	1.1/4″	230	343.04
QAV-24F	1.1/2″	1.1/2″	180	506.28
QAV-32F	2″	2″	130	934.34



Flat Valve - Male Tip & Coupler

Series: Flat Face

Valve type: Flat valve

Material: Steel

Interchanges with: Faster FFI, Parker FE, DNP PLT4, Safeway S56, Ryco R110.

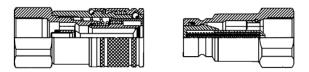
Applications: Conforming to ISO 7421-1 Type B used in general purpose hydraulic applications.

Features: Widely used in the public utility markets where oil spillage can constitute a serious hazard. Ease of cleaning is a special feature making these couplers particulary suitable for hostile environments.

Technical: Seals - Nitrile (Buna N), PTFE backup ring.

Temperature Range: 25°C to +125°C

Options: Neoprene, EPDM and Viton seals available. (Available in Stainless Steel).



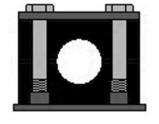
Part Number (Male Tip)	Thread Size	BSPP (F)	WP Bar	List Price (\$)
QFF-04M	1/4″	1/4″	350	77.99
QFF-06M	3/8″	3/8″	250	55.06
QFF-0608M	1/2″	3/8″	250	60.78
QFF-08M	1/2″	1/2″	250	92.13
QFF-0812M	3/4"	1/2″	250	110.06
QFF-12M	3/4"	3/4"	250	154.22
QFF-1216M	1″	3/4″	250	154.22
QFF-16M	1″	1″	210	325.82

Part Number (Coupler)	Thread Size	BSPP (F)	WP Bar	List Price (\$)
QFF-04F	1/4″	1/4″	300	79.01
QFF-06F	3/8″	3/8″	250	92.71
QFF-0608F	1/2″	3/8″	250	98.18
QFF-08F	1/2″	1/2″	250	120.59
QFF-0812F	3/4"	1/2″	250	127.63
QFF-12F	3/4″	3/4″	250	247.34
QFF-1216F	1″	3/4″	250	261.91
QFF-16F	1″	1″	210	485.71



TUBE CLAMP

Single



Part Number	Group	Bore Size	List Price (\$)
TCS1-6.4	1	6.4 mm	5.39
TCS1-8	1	8 mm	8.14
TCS1-9.5	1	9.5 mm	5.47
TCS1-10	1	10 mm	5.61
TCS1-12	1	12 mm	5.58
TCS2-12.7	2	12.7 mm	5.17
TCS2-14	2	14 mm	5.75
TCS2-15	2	15 mm	6.13
TCS2-16	2	16 mm	5.75
TCS2-17.1	2	17.1 mm	4.95
TCS2-18	2	18 mm	5.75
TCS3-19	3	19 mm	6.46
TCS3-20	3	20 mm	6.38
TCS3-21.3	3	21.3 mm	5.72
TCS3-22	3	22 mm	6.74
TCS3-25	3	25 mm	5.56
TCS3-25.4	3	25.4 mm	6.33
TCS4-28	4	28 mm	7.07
TCS4-30	4	30 mm	7.07
TCS5-32	5	32 mm	8.83
TCS5-33.7	5	33.7 mm	9.57
TCS5-35	5	35 mm	8.93
TCS5-38	5	38 mm	9.24
TCS5-42	5	42 mm	8.92
TCS6-50.8	6	50.8 mm	13.42

TUBE CLAMP

Single Heavy				
	Part Number	Group	Bore Size	List Price (\$)
	TCSH2-15	2	15	9.13
	TCSH2-16	2	16	11.72
	TCSH2-18	2	18	9.13
	TCSH3-19	3	19	14.65
	TCSH3-20	3	20	11.44
	TCSH3-22	3	22	11.44
	TCSH4-28	4	28	11.44
	TCSH4-30	4	30	11.44
	TCSH5-32	5	32	19.73
	TCSH5-38	5	38	19.73
	TCSH5-42	5	42	18.91
	TCSH6-44.5	6	44.5	56.45
	TCSH6-48.3	6	48.3	56.45
	TCSH6-50.8	6	50.8	43.75



TUBE CLAMP Double Part Number Group **Bore Size** List Price (\$) TCD1-6.4 1 6.00 6.4 TCD1-8 1 8 6.27 TCD1-9.5 1 9.5 5.91 TCD1-10 10 1 6.16 TCD1-12 1 12 6.16 2 TCD2-12.7 12.7 6.62 TCD2-14 2 7.15 14 TCD2-15 15 2 7.15 2 TCD2-16 16 7.15 TCD2-17.1 2 17.1 6.82 TCD2-18 2 18 7.15 TCD3-19 3 19 7.95 TCD3-20 3 20 8.06 3 TCD3-21.3 21.3 8.03 TCD3-22 3 22 8.06 TCD3-25 3 25 6.91 TCD3-25.4 3 25.4 7.99 TCD4-28 4 28 9.35 TCD4-30 4 30 9.35 TCD5-32 5 32 11.53 TCD5-33.7 5 33.7 11.61

STACKING BOLT

Single				
	Part Number	Group	Bolt Size	List Price (\$)
	SBS1-M6x20	1	20 mm	2.64
	SBS2-M6x25	2	25 mm	3.21
	SBS3-M6x30	3	30 mm	3.69
	SBS4-M6x35	4	35 mm	3.76
	SBS5-M6x50	5	50 mm	4.10

5

5

5

35

38

42

10.78

11.90

12.57

TCD5-35

TCD5-38

TCD5-42

STACKING BOLT

Double				
	Part Number	Group	Bolt Size	List Price (\$)
	SBD1-M6x20	1	20 mm	3.27
	SBD2-M8x20	2	20 mm	3.65
	SBD3-M8x29	3	29 mm	3.84
	SBD4-M8x34	4	34 mm	4.40
	SBD5-M8x46	5	46 mm	4.30



STACKING PLATE

Sing	gle

Jingie			
	Part Number	Group	List Price (\$)
	SPS1	1	0.33
	SPS2	2	1.05
	SPS3	3	1.21
	SPS4	4	1.40
	SPS5	5	1.65

STACKING PLATE

Double

DIE			
	Part Number	Group	List Price (\$)
	SPD1	1	1.05
	SPD2	2	1.21



Metric			
	Part Number	Size	List Price (\$)
	DS-M08	8 mm	3.19
	DS-M10	10 mm	2.15
	DS-M12	12 mm	1.85
	DS-M14	14 mm	2.04
	DS-M16	16 mm	2.13
	DS-M18	18 mm	2.60
	DS-M20	20 mm	2.22
	DS-M22	22 mm	2.54
	DS-M24	24 mm	2.68
	DS-M26	26 mm	3.11
	DS-M27	27 mm	3.62
	DS-M30	30 mm	4.13
	DS-M33	33 mm	5.19
	DS-M36	36 mm	5.61
	DS-M42	42 mm	8.44
	DS-M45	45 mm	8.25
	DS-M48	48 mm	11.62
	DS-M52	52 mm	9.90



SEAL - DOWTY BSPP List Price (\$) Part Number Size (BSPP) DS-P02 1.72 1/8″ DS-P04 1.90 1/4″ DS-P06 3/8″ 2.05 DS-P08 2.23 1/2″ DS-P10 5/8″ 2.31 DS-P12 3/4″ 2.85 DS-P16 1″ 3.85 DS-P20 1.1/4″ 6.82

DS-P24

DS-P32

DS-P40

SEAL - ENCAPSULATED

Part Number	Size	List Price (\$)
ES-P04	1/4″	0.72
ES-P06	3/8″	0.69
ES-P08	1/2″	0.81
ES-P12	3/4″	0.89
ES-P16	1″	1.49
ES-P20	1.1/4″	2.20
	ES-P04 ES-P06 ES-P08 ES-P12 ES-P16	ES-P04 1/4" ES-P06 3/8" ES-P08 1/2" ES-P12 3/4" ES-P16 1"

1.1/2"

2″

2.1/2"

RING - O'

BSPP

Part Number	Size	List Price (\$)
OR-P02	1/8″	1.35
OR-P04	1/4″	1.51
OR-P06	3/8″	1.56
OR-P08	1/2″	1.40
OR-P10	5/8″	1.45
OR-P12	3/4″	1.56
OR-P16	1″	1.73
OR-P20	1.1/4″	2.41
OR-P24	1.1/2″	4.15
OR-P32	2″	7.95



8.11

12.55

66.97

RING - O'			
ORFS			
	Part Number	Size	List Price (\$)
	OR-009	9/16″	0.75
	OR-011	11/16″	0.79
	OR-013	13/16″	0.98
	OR-016	1″	1.14
	OR-019	1.3/16″	1.49
	OR-023	1.7/16″	1.74
	OR-027	1.11/16″	2.24
	OR-032	2″	2.75

RING - O'

UNO			
	Part Number	Size	List Price (\$)
	OR-U07	7/16″	0.98
	OR-U08	1/2″	1.01
	OR-U09	9/16″	1.01
	OR-U12	3/4″	1.38
	OR-U14	7/8″	1.38
	OR-U17	1.1/16″	1.38
	OR-U21	1.5/16″	1.71
	OR-U26	1.5/8″	2.48
	OR-U30	1.7/8″	2.81
	OR-U40	2.1/2″	4.16

RING - O'

SAE Part Number Size List Price (\$) OR-S08 1/2″ 1.55 OR-S12 3/4″ 1.73 OR-S14 7/8″ 2.42 1″ OR-S16 2.26 OR-S20 1.1/4″ 2.48 OR-S24 1.1/2″ 3.26 OR-S32 2″ 3.87 OR-S40 2.1/2" 5.08





QUICK CONVERSION

Pressure & Imperial to Metric

Pressure Conversion								
BAR	PSI	KPA	MPA	Kg/cm2				
10	145	1000	1	10.2				
20	290	2000	2	20.4				
30	435	3000	3	30.6				
40	580	4000	4	40.8				
50	725	5000	5	51				
60	870	6000	6	61.2				
70	1015	7000	7	71.4				
80	1160	8000	8	81.6				
90	1305	9000	9	91.8				
100	1450	10000	10	102				
110	1595	11000	11	112.2				
120	1740	12000	12	122.4				
130	1885	13000	13	132.6				
140	2030	14000	14	142.8				
150	2175	15000	15	153				
160	2320	16000	16	163.2				
170	2465	17000	17	173.4				
180	2610	18000	18	183.6				
190	2755	19000	19	193.8				
200	2900	20000	20	204				
210	3045	21000	21	214.2				
220	3190	22000	22	224.4				
230	3335	23000	23	234.6				
240	3480	24000	24	244.8				
250	3625	25000	25	255				
260	3770	26000	26	265.2				
270	3915	27000	27	275.4				
280	4060	28000	28	285.6				
290	4205	29000	29	295.8				
300	4350	30000	30	306				
310	4495	31000	31	316.2				
320	4640	32000	32	326.4				
330	4785	33000	33	336.6				
340	4930	34000	34	346.8				
350	5075	35000	35	357				
360	5220	36000	36	367.2				
370	5365	37000	30	377.4				
370	5510	38000	37					
390	5655	39000	38	387.6 397.8				
		40000						
400	5800		40	408				
410	5945	41000	41	418.2				
420	6090 4335	42000	42	428.4				
430	6235	43000	43	438.6				
440	6380	44000	44	448.8				
450	6525	45000	45	459				
460	6670	46000	46	469.2				
470	6815	47000	47	479.4				
480	6960	48000	48	489.6				
500	7250	50000	50	510				

Imperial to Metric Conversion								
Dash size	Inch decimal	Inch fraction	MM					
-1	0.06	1/16″	1.59					
-2	0.13	1/8″	3.18					
-3	0.19	3/16″	4.76					
-4	0.25	1/4″	6.35					
-5	0.31	5/16″	7.94					
-6	0.38	3/8″	9.53					
-7	0.44	7/16″	11.11					
-8	0.50	1/2″	12.70					
-9	0.56	9/16″	14.29					
-10	0.63	5/8″	15.88					
-11	0.69	11/16″	17.46					
-12	0.75	3/4″	19.05					
-13	0.81	13/16″	20.64					
-14	0.88	7/8″	22.23					
-15	0.94	15/16″	23.81					
-16	1.00	1″	25.40					
-17	1.06	1.1/16"	26.99					
-18	1.13	1.1/8″	28.58					
-19	1.19	1.3/16"	30.16					
-20	1.25	1.1/4″	31.75					
-21	1.31	1.5/16"	33.34					
-22	1.38	1.3/8″	34.93					
-23	1.44	1.7/16″	36.51					
-24	1.50	1.1/2″	38.10					
-25	1.56	1.9/16″	39.69					
-26	1.63	1.5/8″	41.28					
-27	1.69	1.11/16″	42.86					
-28	1.75	1.3/4″	44.45					
-29	1.81	1.13/16″	46.04					
-30	1.88	1.7/8″	47.63					
-31	1.94	1.15/16″	49.21					
-32	2.00	2″	50.80					
-33	2.06	2.1/16″	52.39					
-34	2.13	2.1/8″	53.98					
-35	2.19	2.3/16″	55.56					
-36	2.25	2.1/4″	57.15					
-37	2.31	2.5/16″	58.74					
-38	2.38	2.3/8″	60.33					
-39	2.44	2.7/16″	61.91					
-40	2.50	2.1/2″	63.50					



P: 1300 730 198 | (03) 5975 0885

E: sales@hydpower.com.au

w: hydraulicfittings.com.au

PRESSURE DROP CHART

Hose

The figures in the chart represent the approximate pressure drop in PSI per metre length of smooth bore hose excluding fittings

Fluid specifications: Viscosity Grade = ISO 46, Specific Gravity = 0.9, Absolute Viscosity = 41.4 at 40°C

GPM LPI 2 7.6 3 11. 5 18. 10 37. 15 56.	.6 19.0 .4 29.0 3.9 53.0 7.9	(13.0)	^P 3.82 5.73 9.5 26	(V) (5.8) (8.7) (14.5)	^P 1.8 3.0	(V) (4.9)	^P	(V)	^ P	(V)	^P	(V)	^P	(V)	^P	(V)	^P	(V)
3 11. 5 18. 10 37.	.4 29.0 3.9 53.0 7.9) (19.6)	5.73 9.5	(8.7)		(4.9)												
5 18. 10 37.	8.9 53.0 7.9	- · ·	9.5	-		(4.9)												
10 37.	7.9	(32.6)		(14.5)	30													
			26		5.0	(8.2)	0.9	(4.5)										
15 56.	.8			(29.0)	6.4	(16.3)	1.8	(9.0)	1.2	(7.2)								
					13.5	(24.5)	3.1	(13.4)	1.8	(11.0)	0.6	(6.12)						
20 75.	5.7				23.0	(32.7)	5.3	(17.9)	3.2	(14.5)	0.8	(8.2)						
25 94.	.6						8.0	(22.0)	4.2	(18.2)	1.2	(10.2)						
30 113	3.6						11.0	(27.0)	6.7	(21.8)	1.7	(12.3)	0.6	(7.8)				
40 151	1.4								11.8	(29.0)	2.8	(16.3)	1.0	(10.5)				
50 189	9.3										4.3	(20.4)	1.4	(13.0)				
60 227	7.1										6.0	(24.5)	2.0	(15.7)	0.8	(10.9)		
70 265	5.0										7.9	(28.6)	2.7	(18.3)	1.1	(12.7)	0.3	(7.1)
80 302	2.8										10.0	(32.7)	3.4	(20.9)	1.4	(14.5)	0.4	(8.2)
100 378	8.5												5.0	(26.0)	2.1	(18.0)	0.5	(10.2)
150 567	7.8														4.3	(27.2)	1.1	(15.3)
200 757	7.0													-			1.8	(20.4)
300 1135	5.5									3.7	(30.6)							

^P = Pressure Drop in PSI V = Velocity in Ft/Sec

Example


10m of 6G2

Oil flow rate of 5 GPM = 9.5 (^P)

m x P = Pressure Drop 10 x 9.5 = 90.50m psi @ 5GPM



Hose



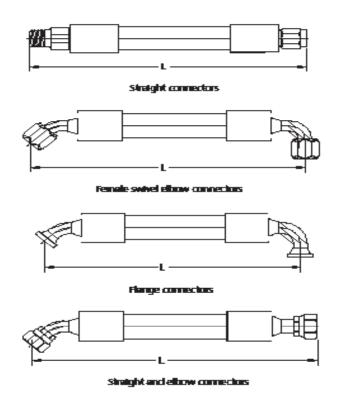
Using any two known factors lay a ruler across to find the value of the unknown factor line



Hose

Hose Assembly Length

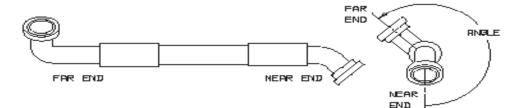
Unless otherwise specified, assembly length shall be the overall length measured from the extreme end of one connector to the extreme end of the other. Where elbow connectors are used, measurement shall be the centerline of the fitting.



How to determine Angular Orientation

When a hose assembly has an elbow connection at each end, it will be necessary to check the offset position of the connections relative to each other.

This can be done by positioning the farthest connection vertically up (or down) an viewing the assembly in a line of sight position, the offset can then be measured in a clockwise direction through the centre of the farthest end to the centre of the nearest end.





JIC, BSPP, BSPT, SAE

IMPORTANT NOTICE

The pressures specified in this document are to be used as a guide only, not as a standard, specification or guaranteed minimum.

Many factors influence the pressure at which a system will operate. These factors include torque settings, alignment, vigration, external environment, correctness of installation, alignment, adequate support, temperature limits, pressures and pulses.

The Maximum Rated Working Pressure on an assembly or installation is the Maximum Rated Working Pressure of the component/connection with the least rating.

		JIC		
Dash	۲	lale	F	emale
	Bar	PSI	Bar	PSI
07	480	7000	480	7000
08	480	7000	480	7000
09	345	5000	345	5000
12	275	4000	275	4000
14	260	3800	260	3800
17	240	3500	240	3300
21	225	3000	225	3500
26	170	2500	170	2500
30	145	2100	145	2100
40	120	1750	120	1750

		E	BSPP				
DASH	Male - Encapsulated		Male A	djustable	Female - Swivel		
	Bar	PSI	Bar	PSI	Bar	PSI	
02	600	8700	275	4000	550	8000	
04	600	8700	275	4000	550	8000	
06	600	8700	275	4000	520	7500	
08	400	6000	275	4000	380	5500	
12	400	6000	170	2500	275	4000	
16	400	6000	170	2500	240	3500	
20	380	5500	140	2000	200	3000	
24	380	5500	140	2000	175	2500	
32	250	3500			140	2000	



	BSPT								
Dash	Male - Fixed		Male -	Swivel	Female - Fixed				
	Bar	PSI	Bar	PSI	Bar				
02	690	10000			550				
04	650	9500	260	3750	550				
06	550	8000	200	3000	520				
08	410	6000	170	2500	380				
10	340	5000	170	2500	275				
12	340	5000	170	2500	275				
16	275	4000			240				
20	200	3000			200				
24	140	2000			175				
32	140	2000			140				

NPT						
Dash	Male - Fixed		Male - Swivel		Female - Fixed	
	Bar	PSI	Bar	PSI	Bar	PSI
02	690	10000			550	8000
04	650	9500	260	3750	550	8000
06	550	8000	200	3000	520	7500
08	410	6000	170	2500	380	5500
12	340	5000	170	2500	275	4000
16	275	4000			240	3500
20	200	3000			200	3000
24	140	2000			175	2500
32	140	2000			140	2000

SAE				
Dash	CD	61		CD62
	Bar	PSI	Bar	PSI
08	345	5000	410	6000
12	345	5000	410	6000
16	345	5000	410	6000
20	275	4000	410	6000
24	205	3000	410	6000
32	205	3000	410	6000

SIL				
Dash	Ma	ale	F	emale
	Bar	PSI	Bar	PSI
14 (M)	450	6500	410	6000
16 (M)	450	6500	410	6000
22 (M)	410	6000	380	5500
24 (M)	345	5000	310	4500
30 (M)	275	4000	260	3750



P: 1300 730 198 | (03) 5975 0885

E: sales@hydpower.com.au W: hydraulicfittings.com.au

Hose

One Wire				
R1AT 1SN		One Piece	Two Piece	
Dash	Size	mm	mm	
04	1/4"	17.3	18.4	
05	5/16″		19.5	
06	3/8″	21.5	21.6	
08	1/2″	25	23.6	
10	5/8″	28.3	27.2	
12	3/4"	31.8	30.8	
16	1″	40.5	39.4	

Two Wire				
R2AT 2SN		One Piece	Two Piece	
Dash	Size	mm	mm	
04	1/4″	18.3	19.4	
05	5/16″	19.8	20.5	
06	3/8″	22.5	22.2	
08	1/2″	26.0	24.6	
10	5/8″	29.2	28.2	
12	3/4"	32.7	31.8	
16	1″	41.5	40.4	



QUALITY

With **HYD**POWER'S Hose & fittings range you can be rest assured that all of our products listed in this catalogue have been thoroughly tested within the performance parameters of the relevant hose types we supply. To obtain optimum performance from our hose & fittings, all connections should be made in accordance with any technical data we produce. Allour products are manufactured to global industry standards and come with an industry leading 24 month no quibble warranty.

COMPATIBILITY

It is important to not mix & match hydraulic hose supplied by us with fittings from another manufacturer. It is the responsibility of the hose assembly fabricator to consult the manufacturers assembly instructions before intermixing hose & fittings from two different manufacturers. We accept no responsibility if these guidelines are not followed.

DISTRIBUTION

We understand that when you order products from us, you need them quickly. We pride ourself on our accurate product selection and timely distribution. We will pick your parts right first time and get them out to you as fast as possible using our shipping & courier network. Our comprehensive ordering & despatch system ensures that your orders are correct before leaving us.

WHAT YOU CAN EXPECT

Differentiation - Both product manufacture and quality control are under direct and daily supervision of first class team here in Australia. All products are checked and packed in our factory before being shipped directly to you.

Logistics Support – We are experts in receiving, breaking down shipments and on-forwarding customer orders to the point of supply. This minimises logistic costs, handling points and lead time for you. Supply chain connection - With our advanced, in house developed cloud-based logistics system, we're able to interact with you directly, taking care of the complete supply chain process from start to finish. Cost-effective convenience - You have the advantage of dealing with a quality supplier at a low-cost base. The efficiency of our supply chain processes adds to the cost effectiveness.

Peace of mind - Our aim is to save you time, money and stress. We deal with all the detail associated with supply (quality control, importing, minimum order quantities and more) while providing seamless communication with you. The process is effortless for you and gives you the security and convenience of dealing with a wholly owned Australian company. It frees you up to do what you do best.

Contact us today to find out how **HYD**POWER can work with your company to supply and deliver quality products.

DISCLAIMER

We reserve the right to alter the design or discontinue any of the company's products or services without notice. Whilst every effort has been made to ensure the accuracy of the information in this catalogue, it may be necessary to make changes that aren't reflected in this publication. All illustrations are not to scale and are indicative of type only.

© Hydpower Hydraulics 2022



P: 1300 730 198 | (03) 5975 0885 E: sales@hydpower.com.au W: hydraulicfittings.com.au STANDARD CONDITIONS OF SALE "Hydpower Hydraulics" means Hydpower Hydraulics Pty Ltd A.B.N 38 114 349 245 and all related corporations, successors and assigns;

"Contract" means the contract referred to in Clause 2;

"Customer" means a person or entity acquiring or offering to acquire Products from Hydpower Hydraulics and, where the Customer comprises more than one party, the covenants and obligations of each party are joint and several;

"Products" mean all products, services and equipment supplied or to be supplied by Hydpower Hydraulics to the Customer; "Conditions" means these Standard Conditions of Sale.

1. APPLICATION OF CONDITIONS

Unless otherwise agreed in writing by Hydpower Hydraulics, these Conditions will apply to all quotations, orders and offers in relation to the Products and the sale, supply, service and replacement of all Products and will take precedence over any inconsistent provisions in any Customer order or contained or referred to elsewhere or implied by trade custom, practice or course of dealing.

2. ORDERS AND CONTRACT

2.1 Each order by a Customer is deemed to be an offer to the Company under these Conditions and is not binding on Hydpower Hydraulics prior to Hydpower Hydraulics acceptance of it. On Hydpower Hydraulics written acceptance of an order, the order and these Conditions will constitute the entire agreement of the parties in relation to the subject of that order (the "Contract") and may only be varied in writing, signed by the parties.

2.2 Acceptance by the Customer of possession and/or delivery of Products will constitute acceptance or confirmation of previous acceptance of these Conditions to be exclusion of all other terms or provisions.

2.3 The Customer is not entitled to cancel any order or materially vary any specifications without Hydpower Hydraulics previous consent in writing.

3. OUOTATIONS AND PRICES

3.1 Prices quoted by Hydpower Hydraulics are firm for a period of 28 days from the date of quotation.

3.2 Hydpower Hydraulics reserves the right to make any changes necessary to correct errors or allow for increases in the cost of labour, materials, freight, foreign exchange rates, taxes, duty or other levies taking effect prior to the date of delivery.

3.3 Unless otherwise stipulated, the quoted price is exclusive of all taxes and duties, transit insurance and transportation costs and charges of any other kind, for which the Customer will also be liable.

4. CREDIT

Hydpower Hydraulics reserves the right to withdraw credit at any time and substitute cash with order or cash on delivery or any other terms. Hydpower Hydraulics may refuse to proceed with any Contract at any time if the Customer's credit is/or becomes unsatisfactory to Hydpower Hydraulics.

5. DESCRIPTION

5.1 Hydpower Hydraulics catalogues, price lists and quotations do not constitute offers. Any description of Products given by Hydpower Hydraulics is for identification purposes only and does not constitute the Contract of sale by description. 5.2 All drawings, designs, specifications and particulars of weight, dimensions and any figures or statements as to the performance of the Products issued by Hydpower Hydraulics are intended merely to describe the Products generally and are not to be regarded as warranty, representation or contractual term unless expressly agreed by Hydpower Hydraulics in writing.

6. TITLE AND RISK

6.1 Notwithstanding any arrangements made for the transportation of the Products to the Customer's nominated destination, all Products sold are at the risk of the Customer from the time the Products leave Hydpower Hydraulics premises.

6.2 Regardless of the point at which risk in the Products passes to the Customer, Products remain the property of the Company as legal and equitable owner and no property in or title to any Products supplied with pass to the Customer until payment has been made (and all cheques and other negotiable instruments have been cleared) for all Products supplied by Hydpower Hydraulics to the Customer. Pending legal and beneficial ownership of the Products passing to the Customer, the Customer must: - 1. Keep the Products in good condition; 2. keep the Products fully insured to their full replacement value against all risks; 3. not encumber the Products in any way; and iv. hold and keep the Products separately from other property in the possession of the Customer in a manner which enables the products to be easily identifiable as Products supplied by Hydpower Hydraulics.

6.3 Failure to make any payment to Hydpower Hydraulics by the due date will, without prejudice to any other available remedies, entitle Hydpower Hydraulics to repossess the Products from any premises where they may be situated. For the purpose of repossessing the Products, the customer hereby grants and irrevocable licence to Hydpower Hydraulics, its employees or agents, to enter upon such premises as Hydpower Hydraulics reasonable suspects the Products may be located, using such reasonable force as is necessary and the Customer will indemnify the Company from and against any liability to any third party in respect of any such damage and from and against all actions, proceedings, claims, demands, costs, damages and expenses howsoever arising. 6.4 Hydpower Hydraulics will be entitled to bring an action against the Customer for the price of the Products in the event of nonpayment by the Customer by the due date as if the property in the Products had already passed to the Customer and will also have the right by notice in writing to the Customer at any time after the agreed delivery date to pass the property in the Products to the Customer as from the date of such notice.

7. CLAIMS

7.1 Return of Products will not be accepted unless: - 1. Hydpower Hydraulics has received a substantiated written claim within 14 days from the date of delivery; 2. Prior authorisation has been given by the Company; 3. On return, the Products are accompanied by appropriate documentation which stipulates the invoice number, the Customer name and address and the reasons for return; iv. The Products are faulty by reason only that the quality of materials used for the construction of the Products or the manufacturing process was defective.

For comprehensive details please see our website for details.



NOTES





contact the HYDPOWER team today P: 1300 730 198 | (03) 5975 0885 E: sales@hydpower.com.au W: hydraulicfittings.com.au A: 2/9 Fuji Cres, Mornington, Vic, 3931